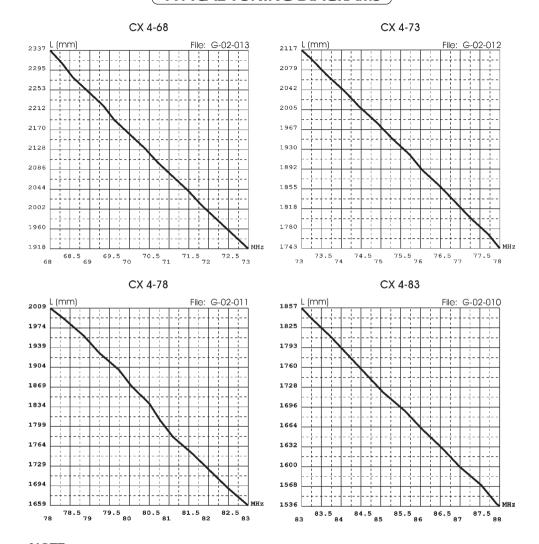
TYPICAL TUNING DIAGRAMS



NOTE:

- L is the lenght indicated in the above pictures.
- It is recommended to use the curves just as a guide. Fine-tuning by using an SWR-Meter.



HI-QUALITY ANTENNAS MADE IN ITALY

© Copyright SIRIO antenne - Technical Data are subjected to change - Printed in ITALY - Rev. 09/04/2008 - Cod. ID075

CX 4m series

VHF Base Station Antennas 68...88 MHz



Installation Manual

DESCRIPTION

 $3/4 \lambda$ VHF antenna for base station service made of high quality materials to get the best performance and the maximun efficiency. It is completely manufactured with aluminium tubes and nylon for its great robustness and it is supplied with a solid steel bracket for an easy and safe installation. Its Gamma Match feed makes it earthed for a perfect protection against the static discharges. Simple and strong, it is particularly recommended for a professional use.

SPECIFICATIONS

Electrical Data

: 3/4 λ Coax. J-Pole Type

Frequency Range : CX 4-68 from 68 to 73 MHz tunable by diagram

> : CX 4-73 from 73 to 78 MHz tunable by diagram : CX 4-78 from 78 to 83 MHz tunable by diagram

> : CX 4-83 from 83 to 88 MHz tunable by diagram

Impedance : 50 Ω Unbalanced Radiation (H-plane) : 360° Omnidirectional Radiation (E-plane) : Beamwidth at -3 dB = 60°

Radiation angle deg. : 30

Polarization : Vertical Gain

: 2 dBd - 4.15 dBi

Bandwidth @ SWR 1.5 : CX 4-68 ≥ 1.7 MHz @ 68 MHz

> : CX 4-73 ≥ 2.0 MHz @ 73 MHz : CX 4-78 ≥ 2.5 MHz @ 78 MHz : CX 4-83 ≥ 2.5 MHz @ 83 MHz

SWR @ res. freq. : < 1.2 Max Power : 500 Watts

Feed System / Position : Gamma Match / Base

Connector : UHF Female

Mechanical Data

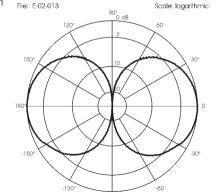
ID075

Materials : Nylon, Brass, Steel, Aluminium Wind Load / Resistance : 97 N at 150 Km/h / 150 Km/h

Wind Surface : 0.08 m²

: from 2700 to 3360 mm Height (approx.)

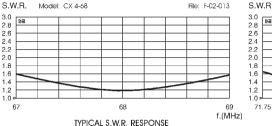
Weight (approx.) : 1900 gr Mounting Mast : Ø 35-42 mm

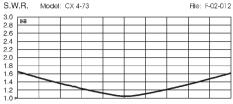


TYPICAL RADIATION PATTERN in E-plane at mid band



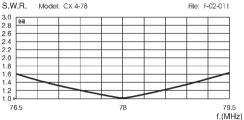
TYPICAL S.W.R. RESPONSE

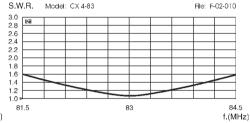




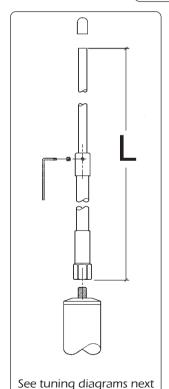
TYPICAL S.W.R. RESPONSE

TYPICAL S.W.R. RESPONSE S.W.R. Model: CX 4-83 File: F-02-011

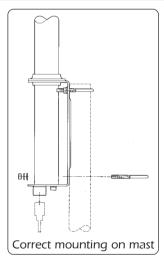


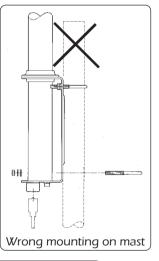


MOUNTING INSTRUCTIONS



page





f.(MHz)

HARDWARE PARTS LIST	
Qty	Descriptions
n.2	M6x160 U-bolts
n.4	M6 Flat washer
n.4	M6 Lock washer
n.4	M6 Hex nut
n.1	M4x4 Hexagon socket set screw
n.1	2mm Exagonal key
n.1	Ø10mm PVC cap